

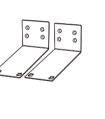
Installation Guide

PS205 | WI-PS210 | WI-PS210G | WI-PS518G | WI-PS526G





Wi-Tek




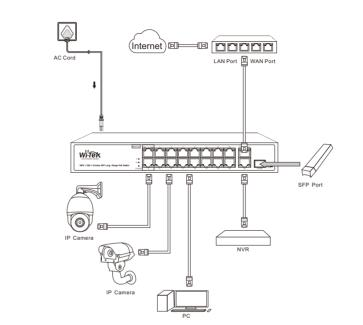
2×Wall Mount kit

1 × WI-PS518G



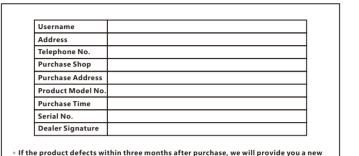
1. Package Contents 2. Hardware Introduction • 1.1 Take WI-518G as an example. • 2.1 Front Panel





3. Hardware Installation

Interface	4 100M RJ45 PoE Ports 2 10/100Mbps RJ45 Ports	8 100M RJ45 PoE Ports 2 10/100Mbps RJ45 Ports	8 100M RJ45 PoE Ports 2 100/1000Mbps RJ45 Ports	16 100M RJ45 PoE Ports 1 100/1000Mbps RJ45 Port 1 100/1000Mbps Combo	16 100M RJ45 PoE Ports 1 100/1000Mbps RJ45 Port 1 100/1000Mbps Combo
Standard	802.3 af/at/bt compliant PoE				
PoE Ports	Port 1-4	Port 1-8	Port 1-8	Port 1-16	Port 1-24
Power Bupply	AC 100-240V 50/60Hz				
Power Budget	65W	120W	120W	200W	250W
Hi-PoE 60W	Port 1	Port 1	Port 1	Port 1-2	Port 1-2
DIP Switch	Default/VLAN/Extend	Default/VLAN/Extend	Default/VLAN/Extend	Default/VLAN/Extend	Default/VLAN/Extend
PoE Watchdog	Yes	Yes	Yes	Yes	Yes



Warranty Card

- product of the same model. • If the product defects within the three-year warranty period, we will provide the
- professional maintenance service. Proof of purchase and a complete product serial number are required to receive any services guaranteed as part of the limited warranty.
- Any other defects that are not caused by workmanship or product quality, such as natural disaster, water damage, extreme thermal or environmental conditions. sticker damaged, warranty card losing will disqualify the product from limited warranty.













Company Website

Cloud Management

Wireless-Tek Technology Limited Address: Biaofang Technology Building 402, Bao'an street,

Baoan District, Shenzhen City, Guangdong, China Website:www.wireless-tek.com Tel:86-0755-32811290

Email:sales@wireless-tek.com Technical Support:tech@wireless-tek.com CE F© RoHS 🗵

