

DS-2TD2617-6/QA Thermographic Network Bullet Camera













Hikvision DS-2TD2617-6/QA Thermographic Network Bullet Camera can be applied to substations, hydropower stations, waste incineration plants, manufacturing workshops, etc. The accurate temperature measurement device sends temperature exception alarms for loss prevention.

Key Feature

- 160 × 120 resolution, 17 μm, VOx UFPA, NETD < 40 mK (25°C, F# = 1.1)
- High accuracy temperature exception alarm, 20°C to 150°C (- 4°F to 302°F), ± 8°C (± 14.4°F)
- Image processing technology: linear, histogram, self-adaptive thermal AGC mode, DDE, 3D DNR



Specification

Thermal Module	
Image Sensor	Vanadium Oxide Uncooled Focal Plane Arrays
Resolution	160 × 120
Pixel Pitch	17 μm
Spectral Range	8 μm to 14 μm
NETD	< 40 mK (@ 25°C, F# = 1.1)
Focal Length	6.2 mm
IFOV	2.74 mrad
Field of View	25.0° × 18.7° (H × V)
Min. Focusing Distance	0.6 m
Aperture	F1.1
Digital Zoom	× 2, × 4
Optical Module	
Image Sensor	1/2.7" Progressive Scan CMOS
Resolution	2688 × 1520
Min. Illumination	Color: 0.0176 Lux @ (F2.25, AGC ON), B/W: 0.0035 Lux @ (F2.25, AGC ON)
Shutter Speed	1 s to 1/100,000 s
Focal Length	8 mm
Field of View	39.42° × 22.14° (H × V)
Aperture (Range)	F1.6
WDR	120 dB
Image Effect	
Target Coloration	Yes. Supported in white hot and black hot mode.
Illuminator	
IR Distance	Up to 40 m
IR Intensity and Angle	Automatically adjusted
Audible and Visual Alarm	
White Light Range	Up to 40 m
Visual Alarm	Yes. White light alarm with adjustable flashing frequencies
	Yes, for two types of audible alarm (VCA and Temperature Exception)
Audio alarm	2 preset voice alerts (one for each)
	6 importable user-defined voice alerts (6 options shared in the two types)
Smart Function	
VCA	4 VCA rule types (line crossing, intrusion, region entrance, and region exiting), up to 8
VCA	VCA rules in total.
Temperature Measurement	3 temperature measurement rule types, 21 rules in total (10 points, 10 areas, and 1
. Simperature inicusurement	line)
Temperature Range	- 20°C to 150°C (- 4°F to 302°F)
Temperature Accuracy	± 8°C (± 14.4°F)



Video and Audio			
	Thermal:		
Main Stream	25 fps (1280 × 720, 704 × 576, 640 × 480, 352 × 288, 320 × 240)		
	Optical:		
	50 Hz: 25 fps (2688 × 1520, 1920 × 1080, 1280 × 720)		
	60Hz: 30 fps (2688 × 1520, 1920 × 1080, 1280 × 720)		
	Thermal:		
Sub-stream	25 fps (704 × 576, 352 × 288, 320 × 240)		
	Optical:		
	50 Hz: 25 fps (704 × 576, 352 × 288)		
	60 Hz: 30 fps (704 × 480, 352 × 240)		
	Main Stream: H.265/H.264		
Video Compression	Sub-Stream: H.265/H.264/MJPEG		
Audio Compression	G.722.1/G.711ulaw/G.711alaw/MP2L2/G.726/PCM		
Network			
	IPv4/IPv6, HTTP, HTTPS, 802.1x, QoS, FTP, SMTP, UPnP, SNMP, DNS, DDNS, NTP, RTSP,		
Protocols	RTCP, RTP, TCP, UDP, IGMP, ICMP, DHCP, PPPoE, SSL		
	MicroSD/SDHC/SDXC card (up to 256 G) local storage, NAS (NFS, SMB/CIFS), Auto		
Network Storage	Network Replenishment (ANR)		
	ISAPI, HIKVISION SDK, and third-party management platform, Open Network Video		
API	Interface, ONVIF (Profile S, Profile G, Profile T)		
Simultaneous Live View	Up to 20 channels		
User/Host level	Up to 32 users, 3 levels: Administrator, Operator, User		
Osei/nost ievei			
Security	User authentication (ID and PW), MAC address binding, HTTPS encryption, IEEE		
Clinat	802.1x(EAP-MD5, EAP-TLS), access control, IP address filtering		
Client	iVMS-4200, Hik-Connect		
Male Durane	Live view (plug-in allowed): Internet Explorer 11		
Web Browser	Live view (plug-in free): Chrome 57.0 +, Firefox 52.0 +		
	Local service: Chrome 57.0 +, Firefox 52.0 +		
Interface			
Alarm Input	2, alarm input (0 to 5 VDC)		
Alarm Output	2, alarm output (alarm response actions configurable)		
Alarm Action	recording/Relay output/Smart capture/FTP upload/Email linkage		
Audio Input	1, 3.5 mm Mic in/Line in interface		
<u> </u>	Line input: 2 to 2.4 V [p-p], output impedance: 1 K Ω ± 10%		
Audio Output	Linear level, impedance: $600~\Omega$		
Communication Interface	1, RJ45 10 M/100 M Self-adaptive Ethernet interface.		
Communication interface	1, RS-485 interface (half duplex)		
Analog Output	1.0 V [p-p]/75 Ω, PAL/NTSC/BNC		
General			
	32 languages English, Russian, Estonian, Bulgarian, Hungarian, Greek, German, Italian,		
Web Client Language	Czech, Slovak, French, Polish, Dutch, Portuguese, Spanish, Romanian, Danish, Swedish,		
	Norwegian, Finnish, Croatian, Slovenian, Serbian, Turkish, Korean, Traditional Chinese,		
	Thai, Vietnamese, Japanese, Latvian, Lithuanian, Portuguese (Brazil)		
Power Supply	12 VDC ± 25%, φ 5.5 mm coaxial power plug		
. S. T. C. Supply	PoE (802.3af, class 3)		



Power Consumption	12 VDC ± 25%: 0.5 A, Max. 6 W PoE (802.3af, class 3): 42.5 V to 57 V, 0.14 A to 0.22 A, Max. 6.5 W		
Working Temperature/Humidity	Temperature: - 40°C to 65°C (- 40°F to 149°F) Humidity: 95% or less		
Protection Level	IP67 Standard TVS 6000V lightning protection, surge protection, voltage transient protection, IK10- rated housing		
Dimensions	358.3 mm × 113.5 mm × 115.2 mm (14.10" × 4.47" × 4.35")		
Weight	Approx. 1.76 kg (3.88 lb)		




DRI Range Table

- * The table is only for reference and the performance may vary according to different environment.
- * The optimal detection, recognition, and identification distances are calculated according to Johnson's Criteria.

Detection Range: In order to distinguish an object from the background, the object must be covered by 1.5 or more pixels.

Recognition Range: In order to classify the object (animal, human, vehicle, etc.), the object must be covered by 6 or more pixels.

Identification Range: In order to identify the object and describe it in details, the object must be covered by 12 or more pixels.



Detection Range	Detection Range	Recognition	Recognition	Identification	Identification
(Vehicles: 1.4 ×	(Humans: 1.8 ×	Range (Vehicles:	Range (Humans:	Range (Vehicles: Range (Huma	
4.0 m)	0.5 m)	1.4 × 4.0 m)	1.8 × 0.5 m)	1.4 × 4.0 m)	1.8 × 0.5 m)
559 m	182 m	140 m	46 m	70 m	23 m

Smart Function Table

* The table is only for reference and the performance may vary according to different environment.

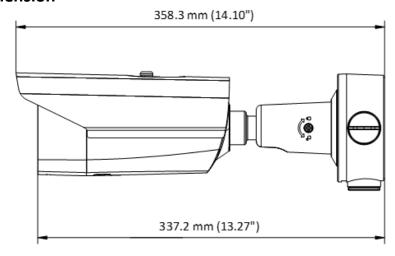
VCA Range (Vehicles: 1.4 × 4.0 m)	VCA Range (Humans: 1.8 × 0.5 m)	Temperature Measurement (Object: 0.2 × 0.2 m)	Temperature Measurement (Object: 1 × 1 m)	Fire Detection (Object: 0.2 × 0.2 m)	Smoking Detection
85 m	30 m	13.6 m	68 m	62 m	6.2 m

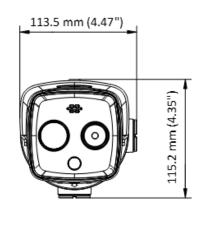
Available Model

DS-2TD2617-6/QA



Dimension





Unit: mm [Inch]

Accessory

Included



DS-1260ZJ Junction Box

Optional



DS-1276ZJ-SUS Corner Mount



DS-1275ZJ-S-SUS Vertical Pole Mount

COMPLIANCE NOTICE: The thermal series products might be subject to export controls in various countries or regions, including without limitation, the United States, European Union, United Kingdom and/or other member countries of the Wassenaar Arrangement. Please consult your professional legal or compliance expert or local government authorities for any necessary export license requirements if you intend to transfer, export, re-export the thermal series products between different countries.



Headquarters No.555 Qianmo Road, Binjiang District, Hangzhou 310051, China T +86-571-8807-5998 www.hikvision.com

Follow us on social media to get the latest product and solution information.





HikvisionHQ



HikvisionHQ







